

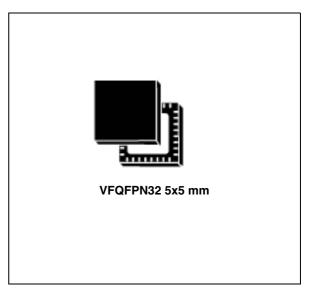
CR95HF

13.56-MHz multi-protocol contactless transceiver IC with SPI and UART serial access

Data brief

Features

- Operating modes supported:
 - Reader/Writer
- Hardware features
 - Dedicated internal frame controller
 - Highly integrated Analog Front End (AFE) for RF communications
 - Transmission and reception modes
 - Optimized power management
 - Tag Detection modes
- RF communication @13.56 MHz
 - ISO/IEC 14443 A and B
 - ISO/IEC 15693
 - ISO/IEC 18092
- Communication interfaces with a Host Controller
 - Serial peripheral interface (SPI) Slave interface
 - Universal asynchronous receiver/transmitter (UART)
- 32-pin VFQFPN (5 x 5 mm) ECOPACK® package



Applications

Typical protocols supported:

- ISO/IEC 14443-3 Type A and B cards and tags
- ISO/IEC 15693 and ISO/IEC 18000-3M1 tags
- NFC forum tag: Types 2, 3 and 4
- ST Dual Interface EEPROM

1/7

For further information contact your local STMicroelectronics sales office.

1 Description

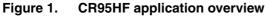
The CR95HF is an integrated transceiver IC for contactless applications.

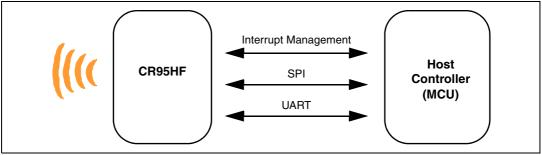
The CR95HF manages the frame coding and decoding in Reader mode for standard applications such as NFC, proximity and vicinity standards.

The CR95HF embeds the Analog Front End for 13.56 MHz Air Interface.

The CR95HF supports ISO/IEC 14443 A and B, ISO/IEC 15693 (single or double subcarrier) and ISO/IEC 18092 protocols.

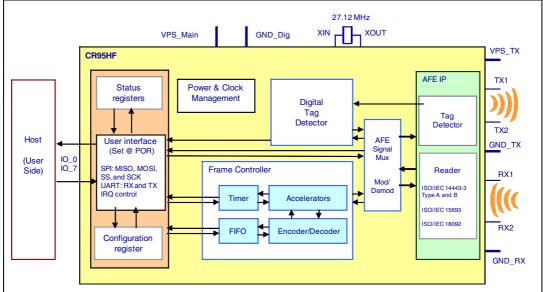
In order to meet environmental requirements, ST offers these devices in different grades of ECOPACK[®] packages, depending on their level of environmental compliance. ECOPACK[®] specifications, grade definitions and product status are available at: *www.st.com*. ECOPACK[®] is an ST trademark.





1.1 Block diagram







2 Commands

2.1 Command format

Fields <Cmd>, <RespCode> and <Len> are always 1 byte long. <Data> can be from 0 to 255 bytes.

• Direction: MCU to CR95HF

<CMD><Len><Data>

Direction: CR95HF to MCU
<RespCode><Len><Data>

Note: EchoCode is an exception as it has only one byte (0x55).

2.2 List of commands

Table 1 lists the command set available for standard use.

Code	Command	Description
01	IDN	Requests short information about CR95HF and its firmware version.
02	Protocol Select	Select communication protocol and specify some protocol-related parameters.
04	SendRecv	Sends data using previously selected protocol and receives the tag response.
07	Idle	Switches the CR95HF into TagDetect or Hibernate state and specifies under which condition to exit from these states.
08	RdReg	Reads wakeup flags.
0A	BaudRate	Sets UART baud rate.
55	EchoCode	Performs a serial interface echo.
Other codes		ST Reserved

Table 1. L	List of	commands
------------	---------	----------



3 Power management and operating modes

3.1 Operating modes

The CR95HF has 2 operating modes: Idle and Active. In Active mode, the CR95HF communicates actively with a tag or an external MCU. Idle mode includes two low consumption states: Hibernate and Tag Detector.

The CR95HF can switch from one mode to another.

Mode	State	Description
	Hibernate	Lowest power consumption. CR95HF has to be waken-up in order to communicate. Low level on IRQ_IN pin is the only wakeup source.
1-11-	Tag Detector	Low power consumption, Tag detection. Wakeup source is configurable:
Idle		– Timer
		– IRQ_IN pin
		– SPI_SS pin
		- Tag detector
		LFO (low-frequency oscillator) is running in this state.
Active Standby or Reade		Main communication mode. HFO (high-frequency oscillator) is running, CR95HF is able to decode and execute commands from external MCU. It can switch the reader ON and OFF and communicate with a tag or an external MCU.

Table 2.Operating modes

Hibernate and Tag-Detector states can only be activated by a command from the external MCU. As soon as Application environmentany of these states are activated, the CR95HF can no longer communicate with the external MCU. It can only be woken up.

The behavior of the CR95HF in 'Tag-Detector' state is defined by the Idle command.



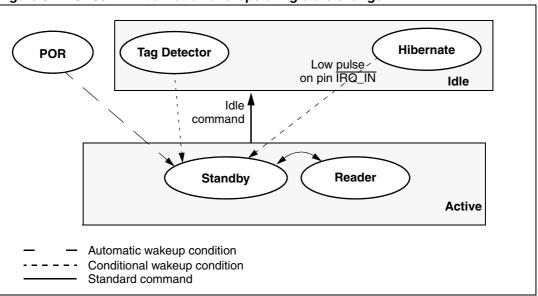


Figure 3. CR95HF initialization and operating state change

4 Electrical characteristics

4.1 Absolute maximum ratings

Table 3.Absolute maximum ratings

Symbol	Parameter	Value	Unit	
VPS_Main	Supply voltage	3.3	V	
VPS_TX	Supply voltage (RF drivers)	3.3	V	
V _{IO}	Input or Output voltage relative to Ground	-0.3 to VPS_Main+0.3		
т	Ambient operating temperature	-25 to +85	°C	
T _A	Ambient operating temperature (RF mode)	–25 to +85		
T _{STG}	Storage temperature (Please also refer to package specification).	-65 to +150	°C	
V _{ESD}	Electrostatic discharge voltage according to JESD22-A114, Human Body Model 2000		v	
P _{TOT} ⁽¹⁾	Total power dissipation per package 0.5		W	

1. Depending on the thermal resistance of package.

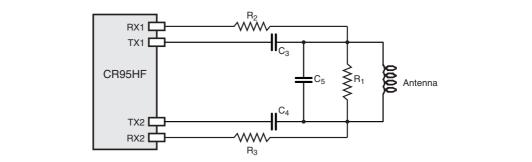
Note: Stresses listed above may cause permanent damage to the device. This is a stress rating only and functional operation of the device at these or any other conditions above those indicated in the operational sections of the specification is not implied. Exposure to absolute maximum rating conditions for extended periods may affect device reliability.



5 Application environment

The application environment includes a complete range of hardware and software components from STMicroelectronics and third-party suppliers to demonstrate the efficiency of the CR95HF transceiver and help you to develop and debug your applications and evaluate STMicroelectronics RFID products.





6 Revision history

Table 4.Document revision history

Date	Revision	Changes
03-Feb-2011	1	Initial release.
12-Apr-2011	2	Updated Figure 1: CR95HF application overview on page 2, Table 1: List of commands on page 3 and Section 3: Power management and operating modes on page 4.



Please Read Carefully:

Information in this document is provided solely in connection with ST products. STMicroelectronics NV and its subsidiaries ("ST") reserve the right to make changes, corrections, modifications or improvements, to this document, and the products and services described herein at any time, without notice.

All ST products are sold pursuant to ST's terms and conditions of sale.

Purchasers are solely responsible for the choice, selection and use of the ST products and services described herein, and ST assumes no liability whatsoever relating to the choice, selection or use of the ST products and services described herein.

No license, express or implied, by estoppel or otherwise, to any intellectual property rights is granted under this document. If any part of this document refers to any third party products or services it shall not be deemed a license grant by ST for the use of such third party products or services, or any intellectual property contained therein or considered as a warranty covering the use in any manner whatsoever of such third party products or services or any intellectual property contained therein.

UNLESS OTHERWISE SET FORTH IN ST'S TERMS AND CONDITIONS OF SALE ST DISCLAIMS ANY EXPRESS OR IMPLIED WARRANTY WITH RESPECT TO THE USE AND/OR SALE OF ST PRODUCTS INCLUDING WITHOUT LIMITATION IMPLIED WARRANTIES OF MERCHANTABILITY, FITNESS FOR A PARTICULAR PURPOSE (AND THEIR EQUIVALENTS UNDER THE LAWS OF ANY JURISDICTION), OR INFRINGEMENT OF ANY PATENT, COPYRIGHT OR OTHER INTELLECTUAL PROPERTY RIGHT.

UNLESS EXPRESSLY APPROVED IN WRITING BY AN AUTHORIZED ST REPRESENTATIVE, ST PRODUCTS ARE NOT RECOMMENDED, AUTHORIZED OR WARRANTED FOR USE IN MILITARY, AIR CRAFT, SPACE, LIFE SAVING, OR LIFE SUSTAINING APPLICATIONS, NOR IN PRODUCTS OR SYSTEMS WHERE FAILURE OR MALFUNCTION MAY RESULT IN PERSONAL INJURY, DEATH, OR SEVERE PROPERTY OR ENVIRONMENTAL DAMAGE. ST PRODUCTS WHICH ARE NOT SPECIFIED AS "AUTOMOTIVE GRADE" MAY ONLY BE USED IN AUTOMOTIVE APPLICATIONS AT USER'S OWN RISK.

Resale of ST products with provisions different from the statements and/or technical features set forth in this document shall immediately void any warranty granted by ST for the ST product or service described herein and shall not create or extend in any manner whatsoever, any liability of ST.

ST and the ST logo are trademarks or registered trademarks of ST in various countries.

Information in this document supersedes and replaces all information previously supplied.

The ST logo is a registered trademark of STMicroelectronics. All other names are the property of their respective owners.

© 2011 STMicroelectronics - All rights reserved

STMicroelectronics group of companies

Australia - Belgium - Brazil - Canada - China - Czech Republic - Finland - France - Germany - Hong Kong - India - Israel - Italy - Japan -Malaysia - Malta - Morocco - Philippines - Singapore - Spain - Sweden - Switzerland - United Kingdom - United States of America

www.st.com



Doc ID 18450 Rev 2

Mouser Electronics

Authorized Distributor

Click to View Pricing, Inventory, Delivery & Lifecycle Information:

STMicroelectronics: CR95HF-VMD5T